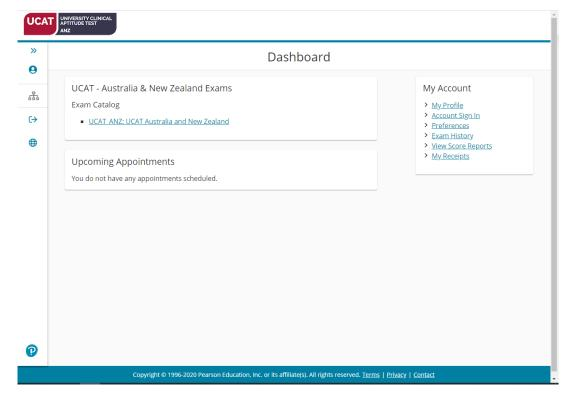
UCAT ANZ 2020 – Booking your Test

1. Dashboard

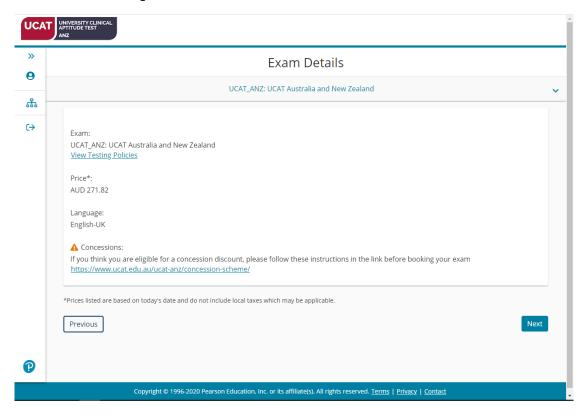
Login to your <u>Pearson VUE account</u> to book your test. Click on 'UCAT ANZ: UCAT Australia and New Zealand'.



2. Exam Details

'View Testing Policies', click Next.

NOTE: Australian candidates who are named on a current Health Care Card/ Pensioner Concession Card (issued by Centrelink) are eligible for the reduced test fee (Concession Scheme) and should visit the UCAT ANZ website via the link below for details **before** booking their test.



3. Additional Questions from UCAT – Australia and New Zealand

The UCAT ANZ Consortium seeks to minimise bias due to factors such as age, gender, nationality, ethnicity or socio-economic background. In order to do this, we collect demographic, admissions and educational data on applicants to medical and dental schools in Australia and New Zealand.

The data collected below provides the Consortium with an effective, reliable mechanism for the administration of the test, the verification of the fairness and internal reliability of the test and allows the UCAT ANZ Consortium to undertake research related to admissions to medicine and dentistry.

Research and analysis only take place on anonymised data and the Consortium is committed to ensuring that no individuals or groups can be identified in any published research undertaken on its behalf. For clarity, none of the data collected below is passed to Universities during or after the admissions cycle. For further details regarding the collection, security and use of your data please refer to the Data Privacy Policy on our website.

Pou are required to agree in order to proceed to book your test. Candidates registering for UCAT ANZ 2020 should have completed, or plan to COMPLETE their final year of secondary schooling in 2020, that is, Year 12 in Australia or Year 13 in New Zealand. Candidates are eligible to sit the test if they have commenced or completed an undergraduate degree. It is noted, however that not all the undergraduate degree programs for which UCAT ANZ is a prerequisite will offer places for nonschool leavers. Candidates are advised to check the UCAT ANZ Consortium university websites for further information. Only a limited number of UCAT ANZ Consortium universities require
international students to sit the UCAT ANZ and, if so, it will only be required in specific circumstances. Candidates are

Do you identify as an indigenous Australian? That is, are you of	• Yes	advised to check the <u>UCAT ANZ</u> <u>Consortium University websites</u> for further information. Candidates can only sit the test once in any test cycle and instances of multiple testing in the same year will be treated as unprofessional behaviour and all results will be withdrawn.
Aboriginal or Torres Strait islander descent?	• No	
	Prefer not to say	
What is the main language (or language group) spoken at home?	 Arabic Chinese English Indian Italian Greek Spanish Vietnamese Other Asian Other 	Select the most appropriate option.
What is your country of birth?	AustraliaNew ZealandOther, please specify	
What is the highest level of education you have already attained?	 Currently enrolled in Year 12 (Australia) or Year 13 (NZ) Completed Year 12 (Australia) or Year 13 (NZ) Bachelors Honours Masters PhD Other Not applicable 	

What qualification have you/ will you have completed for entry to university? Did you complete all your primary level education in either Australia or New Zealand?	 Australian Tertiary Admission Rank (ATAR) Cambridge International Examination (CIE) International Baccalaureate (IB) National Certificate of Educational Achievement (NCEA) Other Yes No 	
of New Zealand:	- NO	
Did you complete all your secondary level education in Australia or New Zealand?	YesNo	If you answer No to this question, please answer the following question.
If No, how many years in secondary education did you complete in either Australia or New Zealand?	 0 1 2 3 4 5 	
If you attended secondary school in Australia, what type of school did you attend in your final year of schooling?	 Government Independent/ Private Catholic TAFE/other Not applicable 	New Zealand candidates should select: • Not applicable
In Australia, rural medical school applicants are those who have lived	• Yes	Link to check rural status:
in an ASGS-RA 2 – 5 area for 5 years consecutively or 10 years	• No	https://www.health.gov.au/resources/a
cumulatively. Check your <u>rural status</u> .	Not applicable	pps-and-tools/health-workforce- locator/health-workforce-locator#hwc-
Australian universities will require evidence of rural status.		location
Do you qualify as rural?		Follow these steps to find your rural status.

		 From the Classification Filter, select 'ASGS Remoteness Areas' '2016'. Click on 'Find Address' and enter your address. The RA code (RA CODE 16) for your address will be displayed.
		If your RA code is between 2 – 5 and you have lived in the area for 5 years consecutively or 10 years cumulatively then you will answer Yes to this question.
		For candidates who have lived mostly in metropolitan areas the answer will be No . If you have lived in outer metropolitan areas it is worth checking if you are in RA 1 or RA 2.
What is the highest level of education completed by your father / male guardian?	 Primary school education Secondary school education TAFE / technical education Bachelors degree Honours degree Masters degree PhD Other Do not know 	
What is the highest level of education completed by your mother / female guardian?	 Primary school education Secondary school education TAFE / technical education Bachelors degree Honours degree Masters degree PhD Other 	

	Do not know	
Including your parents / guardians and siblings, are you / will you be the first person in your family to attend university?	YesNoDo not know	
Photo Identification You must present one form of Photo Identification at your test centre from the list below which meets the requirements of the country where you are testing. You must present the original ID (not a photocopy, photo or digital ID) and it must be valid (unexpired). Student ID cards and other forms of ID are not accepted under any circumstance. Please select the ID you will use on test day:	 Passport Driver's licence (only accepted at test centres in the country of issue) Australian Keypass Card/ U18 Keypass Card (issued by Australia Post) Australian Proof of Age Card (issued by each state/ territory) New Zealand 18+/ Kiwi Access Card (issued by New Zealand Post) I will obtain an approved form of ID by my test date 	Australian Proof of Age Cards that are accepted: • ACT Proof of Identity Card • NSW Photo Card • NT Evidence of Age Card • QLD Photo Identification Card • SA Proof of Age Card • TAS Personal Information Card • VIC Proof of Age Card • WA Photo Card
Concession Scheme eligibility Note the concession fee is available to Australian candidates who are named on a Health Care Card (HCC)/ Pensioner Concession Card (PCC), both of which are issued by Centrelink. Candidates should refer to the Concession Scheme page of our website for eligibility criteria, application details and deadlines, before booking your test.		For information only, no response required.
Access Arrangements Note that candidates with special educational needs, disabilities, medical conditions or temporary injuries who require Access Arrangements to sit the test, should refer to the Access Arrangements page of our website for application details and deadlines, before booking their test.		For information only, no response required.

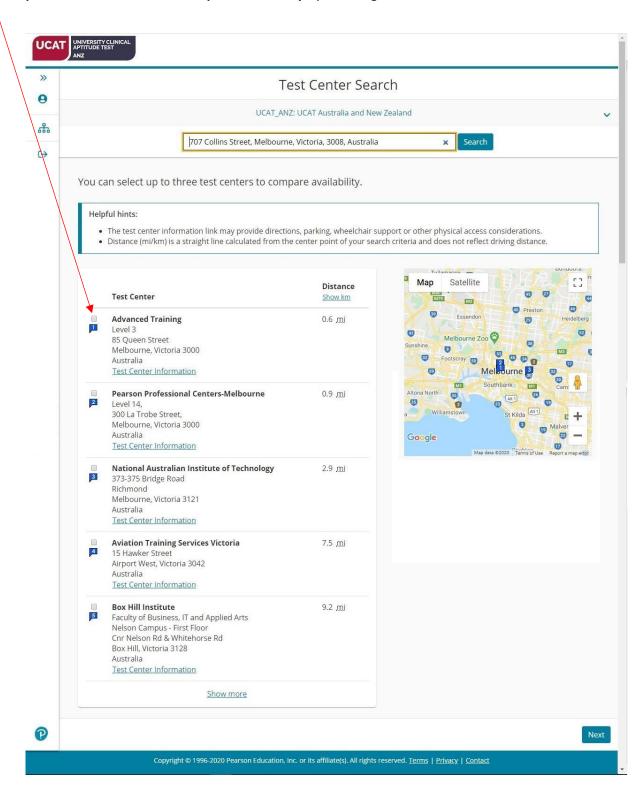
	•	I confirm I have read the UCAT ANZ website and accept the terms and conditions of participation in the UCAT ANZ.	You are required to agree to the terms and conditions in order to proceed to book your test.
--	---	--	--

Test Centre Search

4. The 'Search' field will be populated by your address but can be cleared and another location/ address entered.

The nearest test centres and their approximate distance will be shown.

Select up to three test centres to compare availability by checking the box next to the test centre. 'Click Next'.

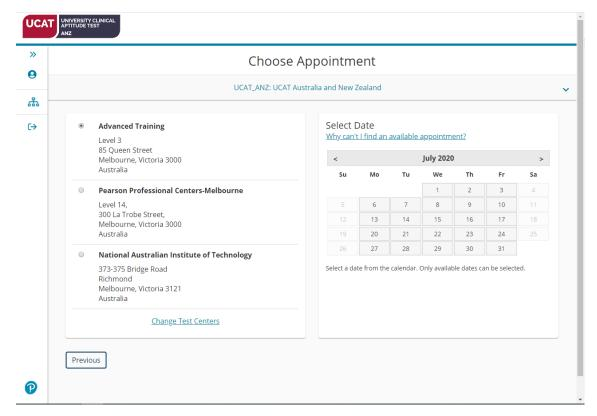


Choose Appointment

P

5. Compare the availability of appointments for your selected test centres and select a date.

Ensure you are looking at the month of July 2020. If no test dates are showing then the test centre has reached capacity and you will need to select another test centre.



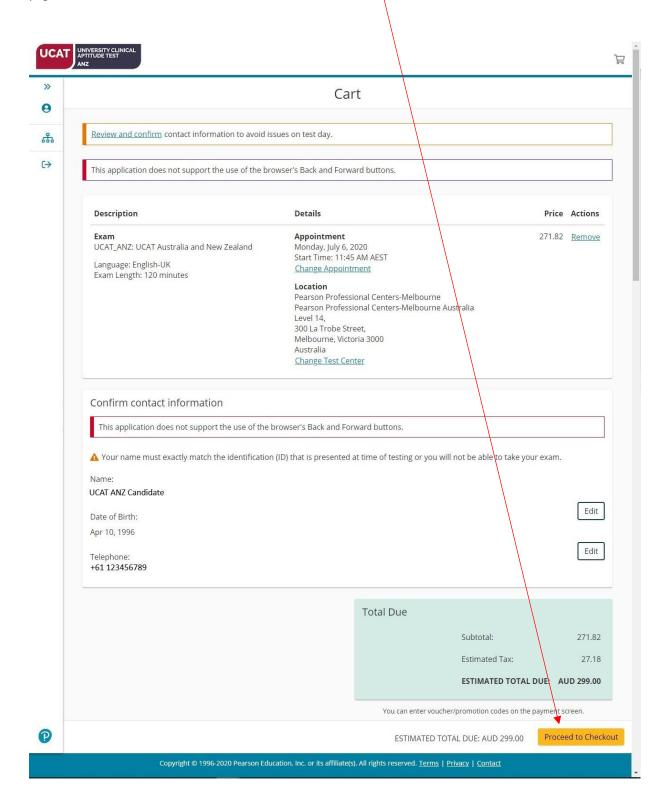
Select the appointment time you would like and click 'Next'. Select Date **Advanced Training** 0 Why can't I find an available appointment? Level 3 85 Queen Street 品 July 2020 Melbourne, Victoria 3000 Australia Mo Tu We Fr Sa $C \rightarrow$ Pearson Professional Centers-Melbourne 3 Level 14. 10 300 La Trobe Street, 13 17 Melbourne, Victoria 3000 Australia 20 21 28 National Australian Institute of Technology 373-375 Bridge Road Select a date from the calendar. Only vailable dates can be selected Richmond Melbourne, Victoria 3121 Australia Change Test Centers Available start times: Monday, July 6, 2020 at Pearson Professional Centers-Melbourne Times shown in: Australia/Melbourne - AEDT Show 24-hour Morning Afternoon 08:00 AM None available

6. Available test appointments for the date you have selected will be shown.

Cart

7. Check the appointment details and 'Proceed to Checkout'.

NOTE: Candidates who have been approved for the concession fee will enter the concession voucher number at the payment page.



Agree to Policies

8. Read the policies by scrolling down the page and click 'Accept' to proceed.

NOTE: these policies are included in the confirmation email you will receive when you have successfully booked your test, and the information is available at the <u>UCAT ANZ website</u>.

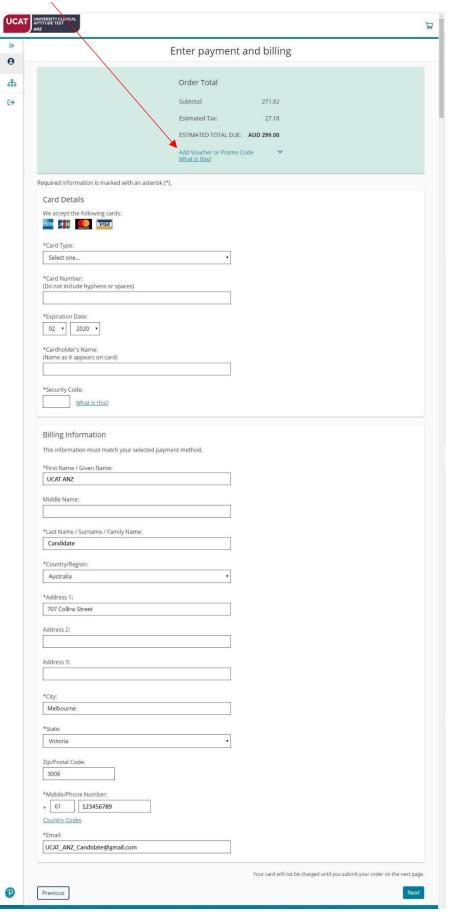




Enter Payment and billing

Enter your payment and billing details, and click 'Next'.
 (You will confirmand submit the details of your booking and payment on the next page.)

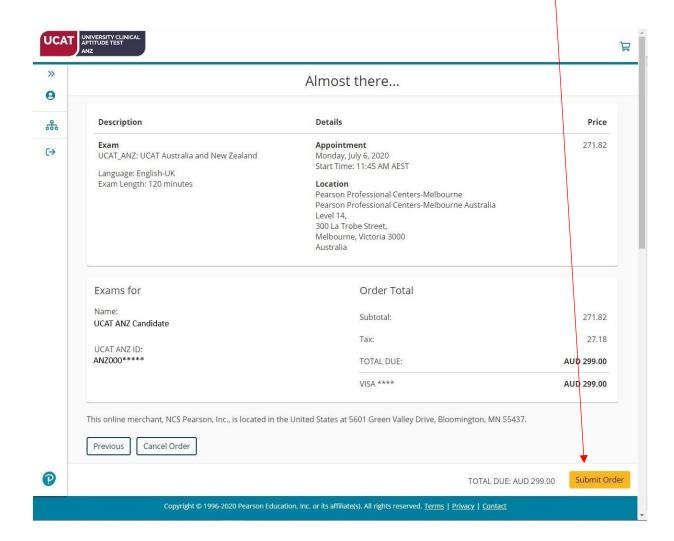
NOTE: Candidates with a concession voucher should click the 'Add Voucher or Promo Code' link to access the reduced test fee.



Almost there...

10. This is the billing summary screen. Check the details are correct and click 'Submit Order' to finalise the booking.

IMPORTANT NOTE: If you do not click 'Submit Order' your booking will not be successful.



11. A confirmation email will be sent to your registered email address from Pearson VUE. If you have not received the email, please login to your account to ensure that your booking has been successful. Your successful booking will appear under 'My Appointments' on the dashboard of your account and contain the details of your booking. Check your spam folder for the confirmation email in case the email has ended up there and if you cannot find it you can contact Pearson VUE Customer Services to have it resent.

If there is no appointment in your account then your booking has not been completed.

END OF BOOKING INSTRUCTIONS